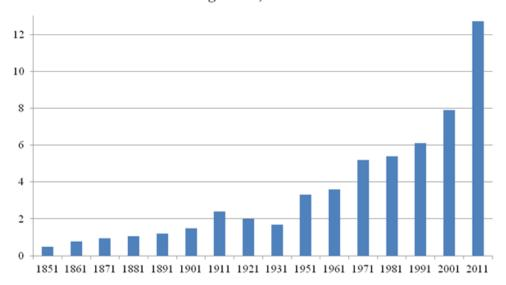
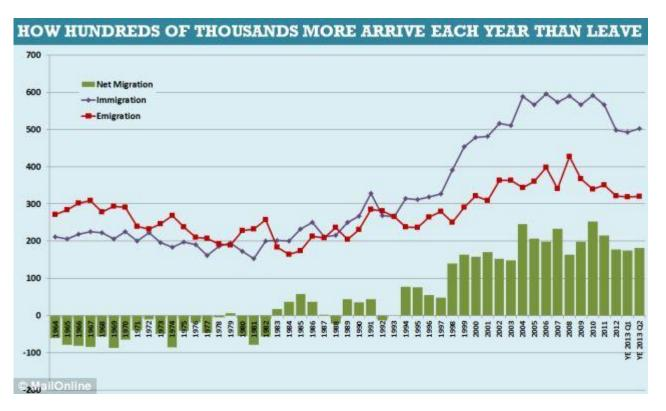
Percentage the population of England and Wales that was foreign born, 1851-2011



http://www.migrationwatchuk.com/Briefingpaper/document/48

Conclusion

16.1. Britain has experienced many relatively small episodes of immigration over the centuries. For nearly a thousand years migration was on a very small scale compared to the size of the population. In the decades between the Second World War and the late 1990s, foreign immigration grew steadily at a relatively modest rate before declining in the late 1960s and becoming fairly stable between 1971 and 1981. The massive increase in the level of migration since the late 1990s is utterly unprecedented in the country's history, dwarfing the scale of anything that went before.

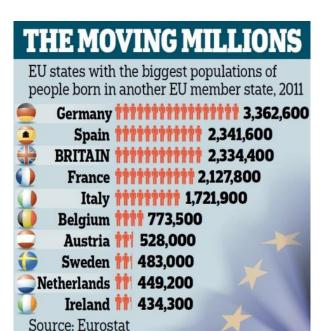


| WHE | RE THE | Y | CAME FR | OM | |
|--|-------------|----|------------------------|---------|--|
| Immigrants to England and Wales, 2001 - 2011 | | | | | |
| 🧀 🚺 Polan | d 531,000 | | 6 United States | 105,000 | |
| | | 40 | | | |
| 2 India | 315,000 | 76 | South Africa | 97,000 | |
| 9 3 Pakis | tan 188,000 | - | 8 Lithuania | 90,000 | |
| | | | | | |
| M 4 China | 116,000 | 1 | 9 Philippines | 87,000 | |
| 4 E Ninow | - 444 000 | 44 | Commons. | 70.000 | |
| Miger: | 1a 111,000 | | 10 Germany | 78,000 | |

http://www.dailymail.co.uk/news/article-2325454/Census-2011-Immigrants-make-13-British-population.html

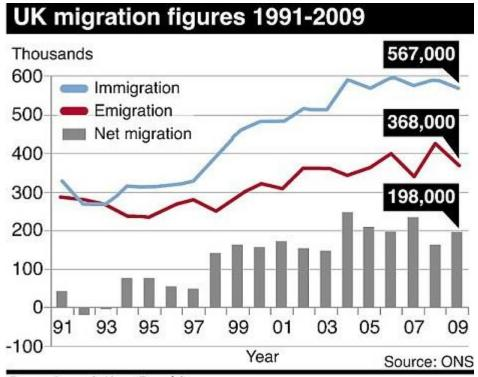
| OVER (| 6 DEC | ADES, V | WHE | Œ | MIGE | RANTS | CAME | FROM |
|---------------|----------------------------|-----------------|-----------|------|-------------|----------------------|-----------------|------------|
| | - | Top | ten non-U | K co | untries of | origin | | |
| 195 | 51 | 198 | 1981 2001 | | 01 | 2011 | | |
| 1 Ireland | 492,000 | Ireland | 580,000 | u | Ireland | 473,000 | India | 694,000 |
| Poland | 152,000 | India | 383,000 | | India | 456,000 | Poland | 579,000 |
| India | 111,000 | Pakistan | 182,000 | G | Pakistan | 308,000 | Pakistan | 482,000 |
| Germany | 96,000 | Germany | 170,000 | | Germany | 244,000 | Ireland | 407,000 |
| Russia | 76,000 | Jamaica | 164,000 | | Banglade | sh 153,000 | Germany | 274,000 |
| USA | 59,000 | USA | 106,000 | | Jamaica | 146,000 | Banglade | sh 212,000 |
| (Canada | 46,000 | ⊕ Kenya | 100,000 | 448 | USA | 144,000 | Migeria Nigeria | 191,000 |
| 1taly | 33,000 | Italy | 93,000 | | S Africa | 132,000 | S Africa | 191,000 |
| Australia | 31,000 | Poland | 88,000 | 0 | Kenya | 127,000 | USA USA | 177,000 |
| France | 30,000 | Cyprus | 83,000 | U | Italy | 102,000 | Jamaica | 160,000 |
| Top ten total | 1,126,000 | Top ten total | 1,949,000 | To | p ten total | 2,285,000 | Top ten total | 3,367,000 |
| Others | 774,000 | Others | 1,251,000 | Ot | hers | 2,315,000 | Others | 4,133,000 |
| Total 1.9m | * * * * * * * * * * | Total 3.2m | | | Total : | 大大大大 大大大大ナ | Total 🕅 | |

 $\frac{http://www.dailymail.co.uk/news/article-2525144/The-countries-providing-migrants-Britain-number-QUADRUPLES-60-years.html}{}$



| CRAMMING THEM IN | | | | |
|-------------------------|------------------|--|--|--|
| Country | | Non-EU citizens to each square kilometre | | |
| Spain | 499,000 | †††† 93.5 | | |
| UK | 307,000 | 1111111111111 256.9 | | |
| III Italy | 284,000 | 111111111111199.9 | | |
| Germany | 238,000 | ******** 230 | | |
| France | 89,000 | † † † † 99.4 | | |
| Czech Rep | 59,000 | †††††† 132.1 | | |
| Sweden | 53,000 | № 21.2 | | |
| Greece | 49,000 | *** * * * * * * * * * | | |
| Austria | 39,000 | *** 100.6 | | |
| | ds 39,000 | 111 1 1 1 1 1 1 1 1 1 1 1 1 1 1 1 1 1 | | |

| THIS | CROV | VDED ISL | Ε |
|---|------------------------------|--|---------------------|
| Countries with highest annual net migration | | Most crowded countries in Europe | |
| 2010-20 | 50 | Country | People per sq/km |
| U.S. | 1.1m | England | 395 |
| Causala | | Holland | 393 |
| Canada | 214,000 | Belgium | 341 |
| Britain | 174,000 | Germany | 232 |
| | | Italy | 195 |
| Spain Spain | 170,000 | Luxembourg | 177 |
| 1 Italy | 159,000 | Czech | 129 |
| 1.00 | 139,000 | Republic | |
| Germany | 110,000 | Denmark | 126 |
| Australia | | Poland | 118 |
| Australia Australia | 100,000 | Portugal | 114 |
| 1 France | 100,000 | France | 111 |
| Source: UN Population World Population 2008 Revis | tion Division: Prospects, | Malta (1,274 people is not included as it as a special Source: Office for Nat | is regarded case. |



Press Association Graphic

http://www.dailymail.co.uk/news/article-2105311/Net-migration-UK-stuck-250-000-despite-Camerons-toughtalk-slashing-numbers.html

EU-15: Net International Migration

2005-2011 ESTIMATED TOTAL BY NATION

